

### **Ambulant Stainless Steel WC**

### Model RBA5600-001-600 Series

#### **Materials & Features**

External surface is satin finish. Internal bowl is bright polished and designed for hygiene, easy cleaning and scale resistance. Predrilled to suit security toilet seat. Suitable for front or rear fix. P-trap or S-trap variants available [see Available Models below].



Outlet Connection: P-Trap 100mm OD
Pan Collar: Standard [by others]

Bowl and Trap: 1.2mm, 304 Satin Stainless Steel Housing: 1.5-2mm, 304 Satin Stainless Steel

Rear Fix Kit: 4 x M12 bolts [by others]

Front Fix Kit: 4 x M10 expansion bolts [by others]
Flush Pipe Configuration: 40mm PVC Flush Pipe + 60mm OD

Keeseal [by others]



\*RBA5600-001-600 Shown

 Available Models

 RBA5600-001-600
 4 Star Stainless Steel WC
 4.5L/3L [Ambulant] + Seat [P-Trap]

 RBA5600-001-601
 4 Star Stainless Steel WC
 4.5L/3L [Ambulant] + Seat [S-Trap]

 RBA5600-001-602
 4 Star Stainless Steel WC
 4.5L/3L NO Seat [P-Trap]

 RBA5600-001-603
 4 Star Stainless Steel WC
 4.5L/3L NO Seat [S-Trap]

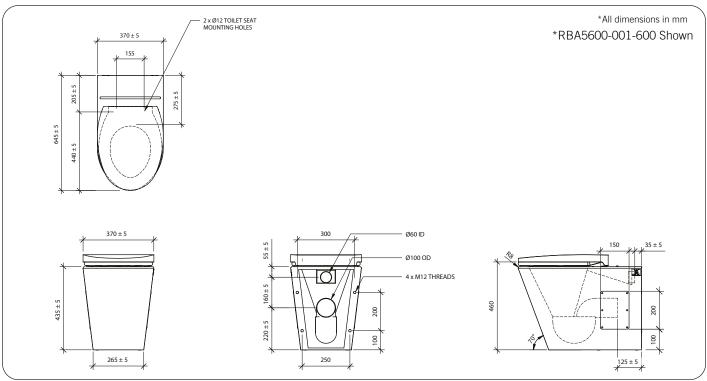
Related Products RBA1882-100-501 RBA1882-100-507

Wave-n-Go™ Touch-Free Dual Flush Valve, incl Large Mounting Plate Wave-n-Go™ Touch-Free Dual Flush Valve, to AS1428.1 Plate

**RBA8186-105** White Commercial Toilet Seat with lid

For best results, unit should be inspected and cleaned regularly as per the instructions in the RBA Product Warranty, Cleaning Care Guide, available on our websites.

Important: Installation instructions and current rough-in details should be furnished with each fixture. Do not rough in without certified dimensions. Dimensions are subject to manufacturer's tolerance of +/-10mm.









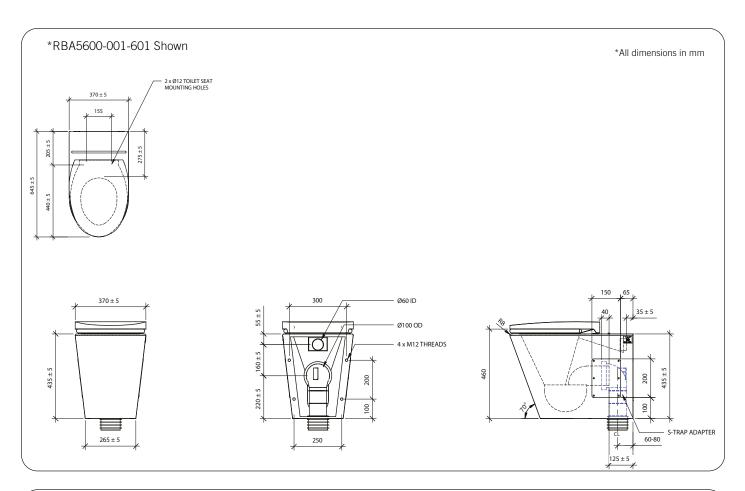


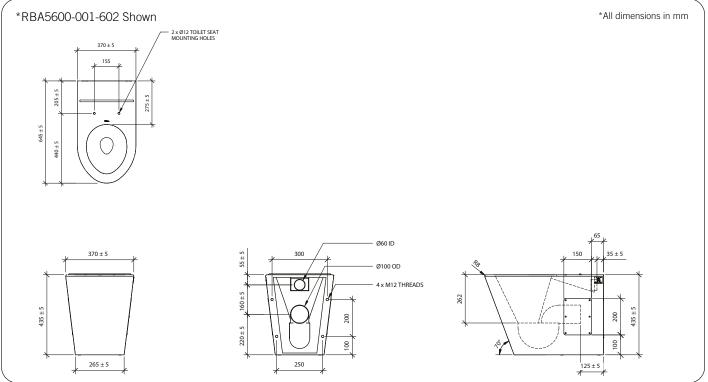


As improvements in the design and performance of RBA products are continuous, specifications may be subject to change without notice. The illustrations and descriptions herein are applicable to production as of the date of this Technical Data Sheet. Revised 02/23 © 2023 by RBA Group TD/Model RBA5600-001-600-Series/0223



## **Ambulant Stainless Steel WC**





As improvements in the design and performance of RBA products are continuous, specifications may be subject to change without notice. The illustrations and descriptions herein are applicable to production as of the date of this Technical Data Sheet. Revised 07/22 © 2022 by RBA Group TD/Model RBA5600-001-600-Series/0722



# **Ambulant Stainless Steel WC**

